

Phenotype Database and Data Mining at RGD

Mary Shimoyama

Rat Genome Database, Human and Molecular Genetics Center, Medical College of Wisconsin, Milwaukee, Wisconsin



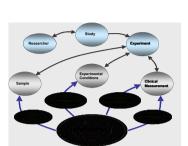
http://rgd.mcw.edu

ABSTRACT: There has been an emergence of multiple large scale phenotype projects in the rat model organism community as well as renewed interest in the ongoing phenotype data generated by thousands of researchers using hundreds of rat strains. In order to provide ready access to such data, the Rat Genome Database (RGD), http://rgd.mcw.edu_ is developing a Rat Phenome Database, http://rqd.mcw.edu/phenotypes . To integrate data from multiple datasets and published literature, RGD is developing a Rat Strain Taxonomy 1 and three ontologies to standardize the major aspects of phenotype records: Clinical Measurement Ontology (2) Measurement Method Ontology (3) and Experimental Conditions Ontology (4) In a pilot study phenotype data from Physgen ttp://pga.mcw.edu the National BioResource Project for the Rat in Japan http://www.anim.med.kyoto-u.ac.jp/nbr/ and data from published literature were integrated.

A data mining tool was developed to leverage the utility of the ontologies. 5 Users may begin their search with any of the four components of the phenotype data. In the example, the user chooses a Clinical Measurement 6 followed by a filter for Measurement Method 7 and Experimental Conditions 8 and finally limits the search by Strain The tool keeps track of the search parameters and provides a running count of records retrieved. Only filter choices applicable to set parameters and for which there is data are presented to the user. Results can be downloaded in both summary and expanded formats 10

Development of the ontologies for use with rat phenotypes continues and expansions and modifications are being applied for use with the human clinical data from the Family Blood Pressure Project in conjunction with Washington University School of Medicine.

Standardizing Phenotype Data with Ontologies



Major components of phenotype data records

6

Strain Taxonomy



Clinical Measurement




3



Measurement Method

TROU




4

Experimental



Users may choose to start from any of the 4 phenotype components



Results may be seen and downloaded in summary or expanded formats


Data Mining Using Ontologies

9

A ROU

Rat Strains Selection





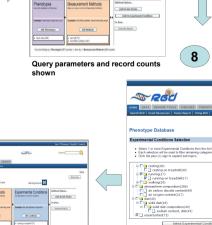




7

Second filter chosen

TROU



Matching Records 480

Only applicable choices for which there are data are presented

Query record maintained